Act 34 - Criminal History Clearance

- Can complete online at: https://epatch.state.pa.us
 - Choose the option New Volunteer Record Check
- Or complete by mail: Application for Act 34 SP4-164A

Act 151 - Child Abuse History Clearance

- Can complete online at: https://www.compass.state.pa.us/CWIS
 - Choose "Create an individual login" for new accounts. If you already have an account from a previous time, then choose "individual login"
- Or complete by mail: Application for Act 151 CY113

Items to have ready before completing Act 151 application:

- Addresses where you have previously lived since 1975; partial addresses are acceptable;
- Names of all individuals with whom you have lived since 1975, including parents, guardians, siblings, spouses and roommates;
- Any previous names that you have used or names that you have been known by

Volunteer Affidavit Or Act 114 - Fingerprint Clearance

If you have lived in Pennsylvania for the past 10 consecutive years and have not committed any of the crimes listed on affidavit, you can choose to complete the **Affidavit** & have it notarized, or if not, you can do Act 114 Fingerprint Clearance.

If submitting Act 114 (fingerprint):

- First register for an appointment at https://uenroll.identogo.com or by calling 1-844-321-2101.
- Volunteers use code 1KG6Y3
- If there is an option to choose "PA Dept of Ed.", then choose that. After you have been fingerprinted, you can submit the UEID # that starts with the letters UZSV, along with your other clearances, or email the UZSV # to laureen.dowd@northgatesd.net and note that it's for volunteering purposes.

Form PDE-6004 - Act 24/Act 82

Complete Form PDE-6004

(Act 126 Mandated Child Abuse Recognition & Reporting Training)

- Can complete free online training at www.reportabusepa.pitt.edu/
 - This training is about 3 hours long; if you are not able to do in one sitting, as long as you stop at the end of a module, then go back to same computer you started the training on, you should able to pick up where you left off. You can print a certificate when done.

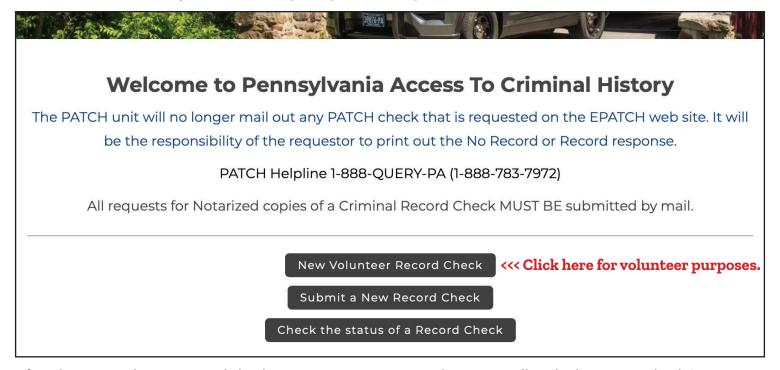
Volunteer Cover Sheet

• Cover sheet (Completing the volunteer cover sheet provides helpful information to the District if they need to contact you.

Helpful Information

Keep in mind, if doing by mail, it will take a little longer to obtain your clearance. If doing on line, keep in mind for any of these that you need to create an id & password; then keep track of your id and passwords so you can go back into your account if needed or to retrieve your clearance. Another thing to keep in mind if doing online, the agency may send you emails to help you create an account and to let you know your clearance is ready to retrieve, but the emails may come from different email addresses, such as a No Reply or other unfamiliar email address. For Act 151, you may have to log out after you initially create an account and then log back in with your id and password to start the clearance process.

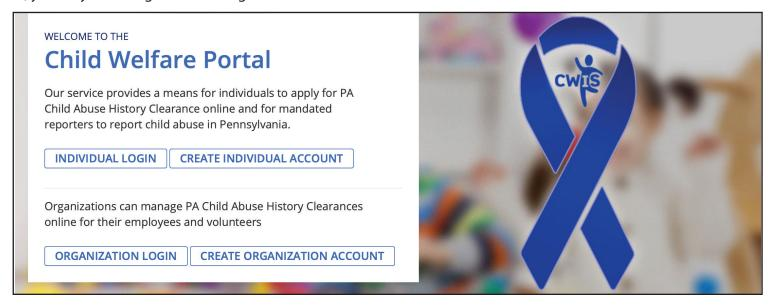
Act 34 - Criminal History Clearance (https://epatch.state.pa.us)



After choosing volunteer record check, on next screen, you may have to scroll to the bottom to check (accept terms) and check the box. The third screen is where you would input your information.

Act 151 - Child Abuse History Clearance (https://www.compass.state.pa.us/CW!S)

You need to either choose "Create an individual account" if you do not already have one, or if you have one from a previous time and remember your id and password, you can choose "individual login"). Once you create a log in, you may have to get out and log back in.



And after logging in - you may have to scroll to bottom of 1st screen and click continue.

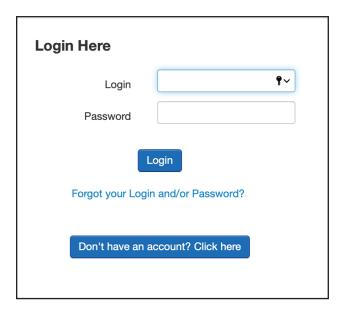
Important: Before you start completing your Pennsylvania Child Abuse History Clearance application you should have the following information ready:

- Addresses where you have previously lived since 1975; partial addresses are acceptable;
- Names of all individuals with whom you have lived since 1975, including parents, guardians, siblings, spouses and roommates;
- · Any previous names that you have used or names that you have been known by; and
- Payment information (credit card information or payment code).

When clearance is done or ready to retrieve, you should be able to click on (**Your application has been processed. To View the results, click here**) and open the certificate to print.

Act 126

If you do not have a previous login, click the (Don't have an account? Click here) button.



After logging in or creating a login - you should be able to access the course. When done, you should be able to print the certificate by clicking on wording under print your certificate